Profile

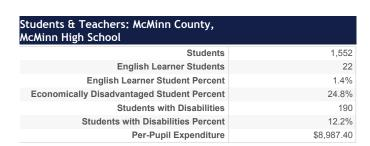
School Year 2016-2017 District Name

School Name McMinn High School

Athens, TN 37303

McMinn County, McMinn High School **Education Commissioner** Dr. Candice McQueen **District Name** McMinn County District Director Mr. Mickey Blevins **District Grades Served** PK-12 District Address 1 3 South Hill ST District City, ST ZIP Athens, TN 37303 McMinn High School School Name School Principal Mr. John Burroughs School Grades Served 9-12 School Address 1 2215 Congress Pkwy

School City, ST ZIP

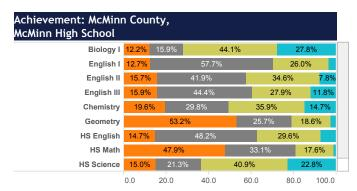


Enrollment reflects student enrollment for all grades.

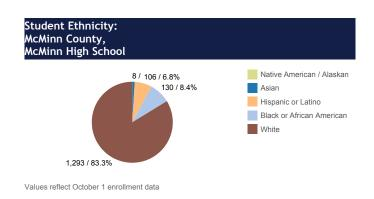
Economically Disadvantaged Percent represents information for students in K-12 only

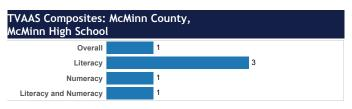
In 2015-16, the definition of economically disadvantaged was changed to reflect changes in state law. Please see memo for more information on subgroup eligibility criteria. https://gallery.mailchimp.com/b28b453ee164f9a2e2b5057e1/files/ED_Definition_for_Accountability_Memo.pdf





The Tennessee Comprehensive Assessment Program, or TCAP, is a set of statewide assessments given in Tennessee to measure students' skills and progress. Students in grades 3-8 take the Achievement Test, and high school students take End of Course exams for various subjects. Student results are categorized as below basic, basic, proficient or advanced. Students that are proficient or advanced are commonly considered to be at or above grade level. Subjects with fewer than 10 valid tests and/or subjects with at least 99 percent or less than 1 percent of students scoring in any one proficiency category are suppressed in accordance with federal privacy laws.



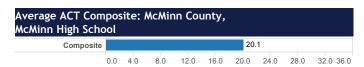


For the 2015-16 school year, TVAAS composites do NOT include grades 4-8, due to suspension of testing in grades 3-8. For school districts that serve only grades K-8 and do not serve high school grades, 2015-16 TVAAS scores only include data based on middle school students who took End-of-Course assessments for high school-level courses (e.g., Algebra I), and where applicable, first and second grade data based on the optional K-2 assessment.

The Tennessee Value-Added Assessment System (TVAAS) is a statistical analysis used to measure the impact of districts, schools and teachers on the academic progress rates of groups of students from year-to-year. The TVAAS Composites listed here are scores that assess growth at the school or district level based on student performance on statewide assessments across all available subjects and grades. For districts that opted to test students in grades K-2 in years in which they are available, those scores are included in the composite.

The file available at the below link indicates which districts had early grades data included in their composites each year. https://www.tn.gov/content/dam/tn/education/data/rpt_crd_early-grades-tvaas-districts_2017.xlsx

TVAAS Composites are reported on a 1-5 scale and are one-year scores. Levels 4 and 5 indicate that that district or school is exceeding the expected growth, Level 3 indicates that they are making about the expected growth, and Levels 1 and 2 indicate that they are making less than the expected growth. The Overall TVAAS Composite includes all available data from the K-2 (SAT-10) assessment and from all applicable TCAP and EDC tests. The TVAAS Literacy Composite includes all interacy-focused tests included in the Overall TVAAS Composite. The TVAAS Numeracy Composite includes all interacy-focused tests included in the Overall TVAAS Composite. The TVAAS Literacy and Numeracy Composite includes all interactional to the TVAAS Composite includes all tests included in the Literacy Composite and the Numeracy Composite. More detailed TVAAS data can be viewed on the Public TVAAS Site (https://tvaas.sas.com/welcome.html). The TVAAS public site will be updated with 2015-16 data in January 2017.



ACT is a national college admissions exam that includes subject level tests in English, Math, Reading and Science. Students receive scores that range from 1 to 36 on each subject and an overall Composite score. All Tennessee students are required to take the ACT in 11th grade.

In 2016, ACT scores that are reported reflect the highest score per student. In previous years, the most recent score has been reported. There may be an increase when comparing past years that is due to this reporting change. These scores are for the graduating class of the selected school year.



The Graduation Rate measures the percentage of students who graduated from high school within four years and a summer out of those students that entered the ninth grade four years earlier.